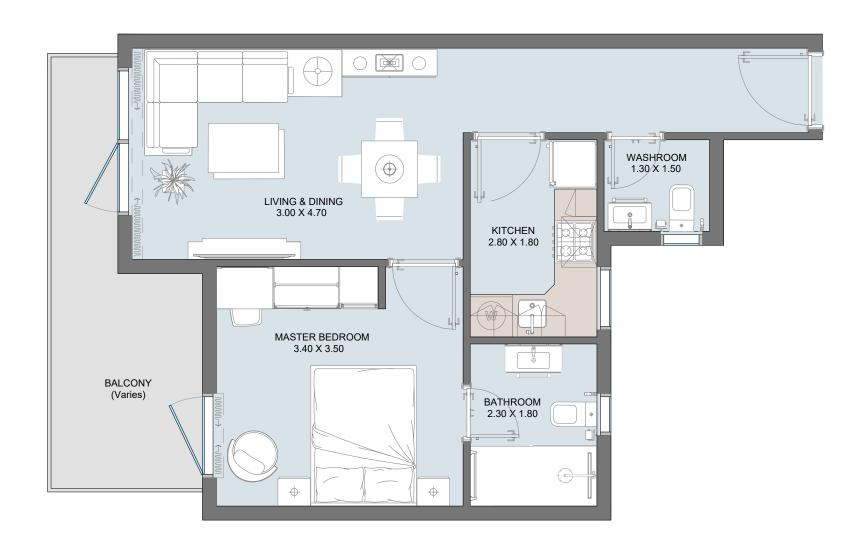
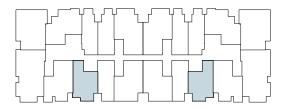


# MONTENAPOLEONE Unit Types

MONTENAPOLEONE

L V L

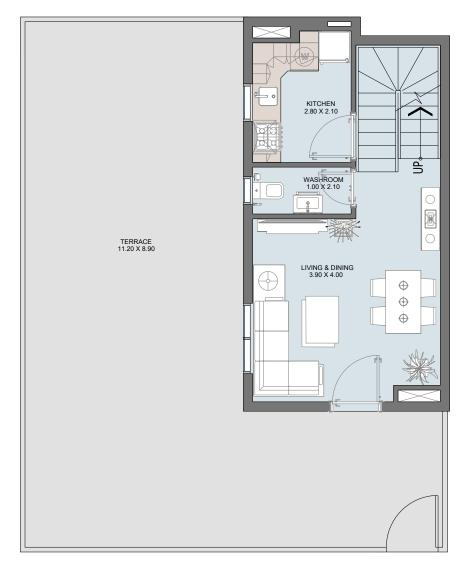


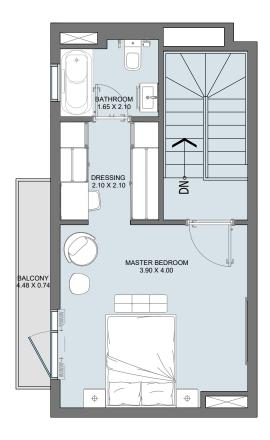


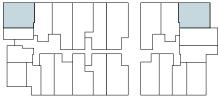
### 1B | Type A

Typical Floor Plan from 2<sup>nd</sup> to 4<sup>th</sup> Floors

Internal Area	56.30 sq.m
Outdoor Area	11.33 to 12.63 sq.m
Total Area	67.63 to 68.93 sq.m



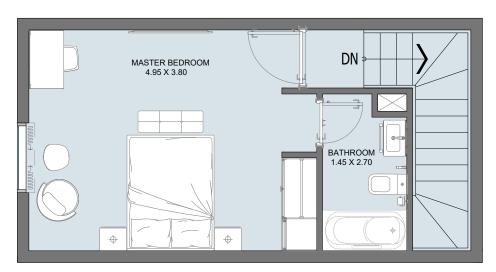


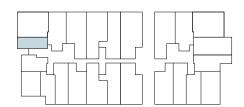


### 1B Duplex | Type A

Internal Area	77.20 sq.m
Outdoor Area	84.73 sq.m
Total Area	161.93 sq.m

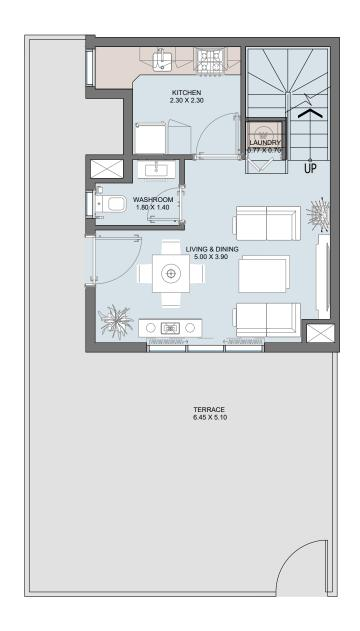


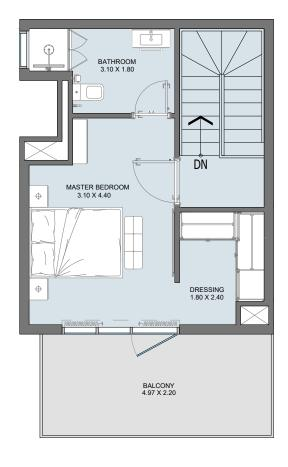


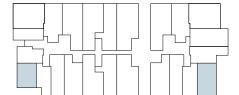


### 1B Duplex | Type B

Internal Area	73.02 sq.m
Outdoor Area	14.96 sq.m
Total Area	87.98 sq.m



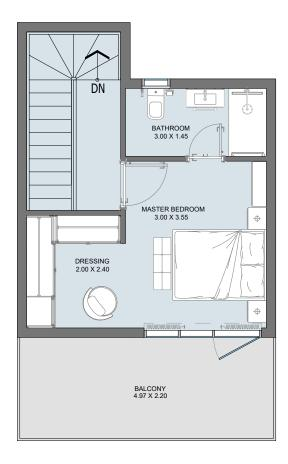




### 1B Duplex | Type C

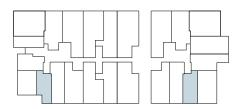
Internal Area	75.07 sq.m
Outdoor Area	43.39 to 73.49 sq.m
Total Area	118.45 to 148.55 sq.m

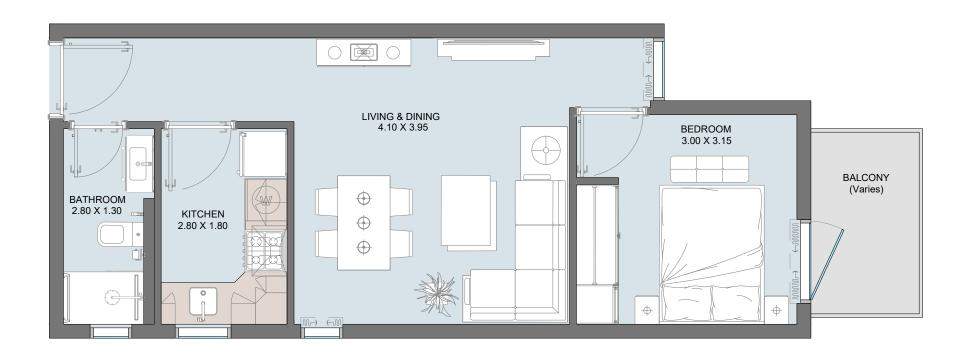


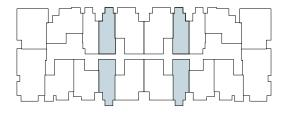




Internal Area	72.46 sq.m
Outdoor Area	40.41 to 47.47 sq.m
Total Area	112.87 to 119.94 sq.m





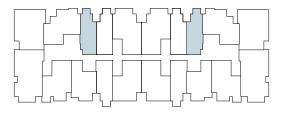


### Junior 1B | Type A

Typical Floor Plan from 2<sup>nd</sup> to 4<sup>th</sup> Floors

Internal Area	51.56 sq.m
Outdoor Area	2.32 to 5.39 sq.m
Total Area	53.88 to 56.95 sq.m

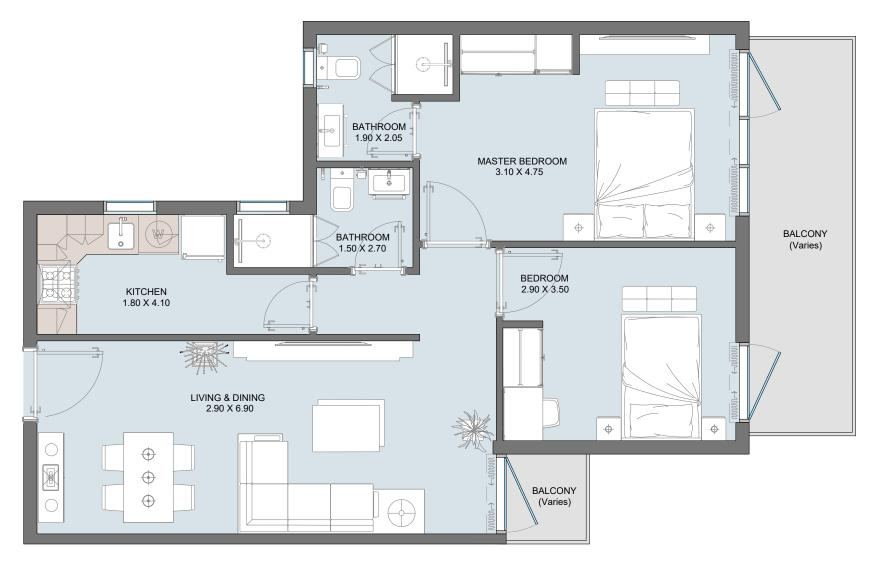


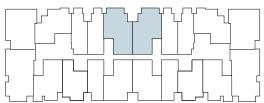


#### Junior 1B | Type B

Typical Floor Plan from 2<sup>nd</sup> to 4<sup>th</sup> Floors

Internal Area	50.45 sq.m
Outdoor Area	5.85 to 7.90 sq.m
Total Area	56.30 to 58.34 sq.m

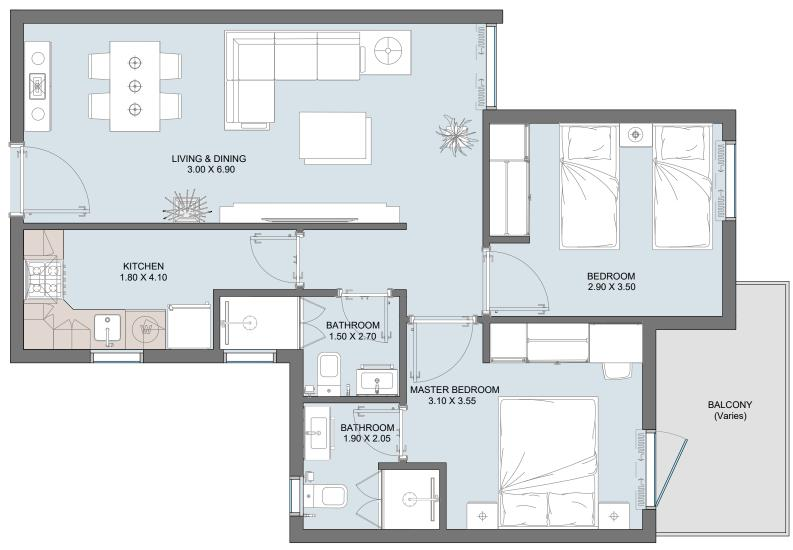


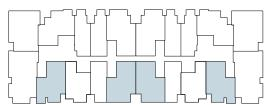


### 2B | Type A

Typical Floor Plan from 2<sup>nd</sup> to 4<sup>th</sup> Floors

Internal Area	77.57 sq.m
Outdoor Area	7.80 to 14.31 sq.m
Total Area	85.38 to 91.88 sq.m



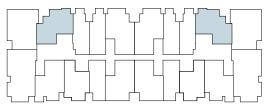


2B | Type B

Typical Floor Plan from 2<sup>nd</sup> to 4<sup>th</sup> Floors

Internal Area	74.23 sq.m
Outdoor Area	6.87 to 15.61 sq.m
Total Area	81.10 to 88.63 sq.m

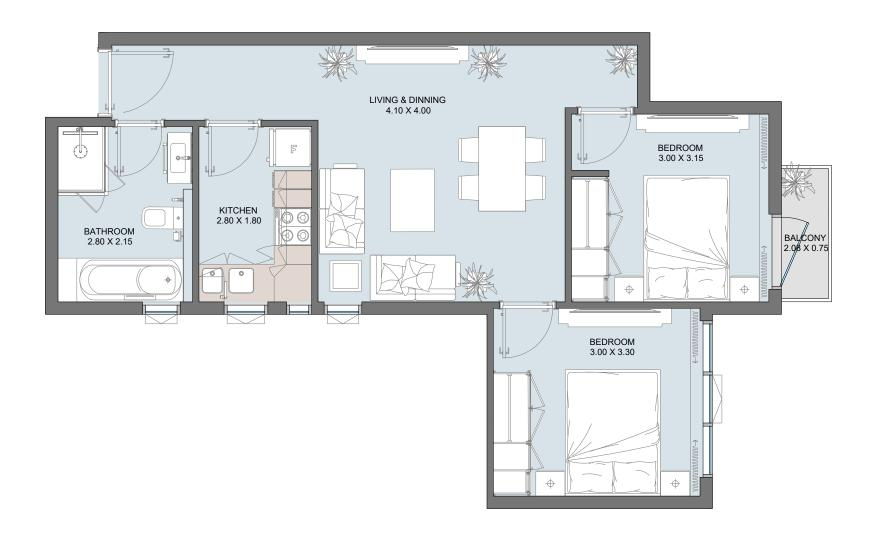


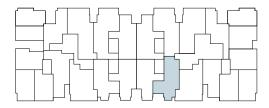


### 2B | Type C

Typical Floor Plan from 2<sup>nd</sup> to 4<sup>th</sup> Floors

Internal Area	71.35 sq.m
Outdoor Area	7.71 to 14.03 sq.m
Total Area	79.06 to 85.38 sq.m

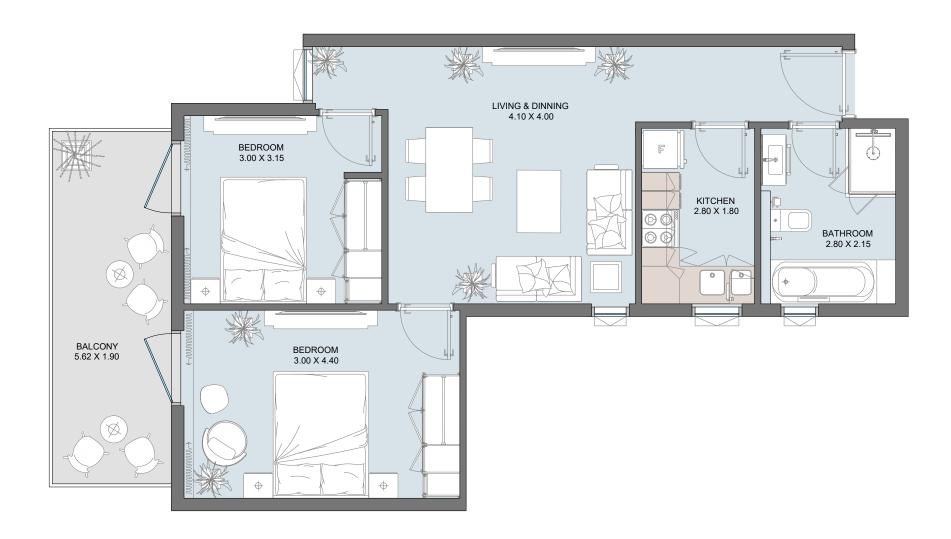


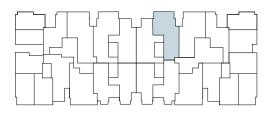


### 2B | Type D

#### First Floor Plan

Internal Area	67.17 sq.m
Outdoor Area	2.32 sq.m
Total Area	69.49 sq.m

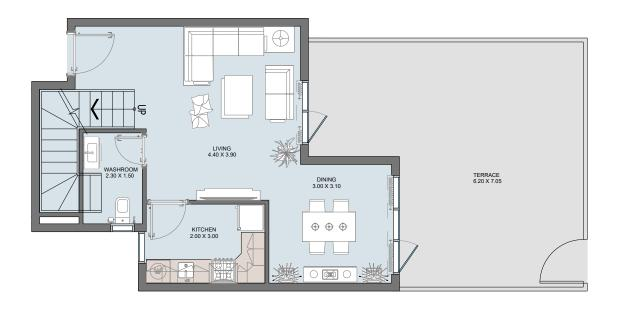




### 2B | Type E

#### First Floor Plan

Internal Area	71.16 sq.m
Outdoor Area	13.19 sq.m
Total Area	84.36 sq.m

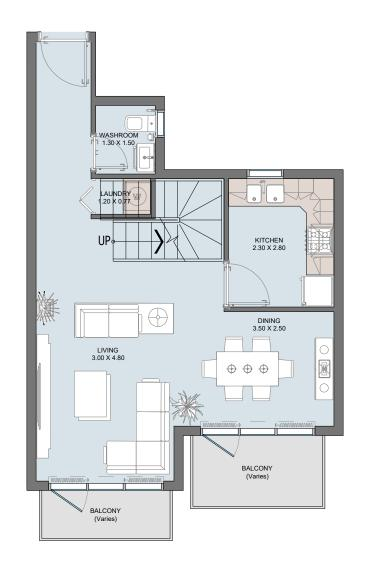


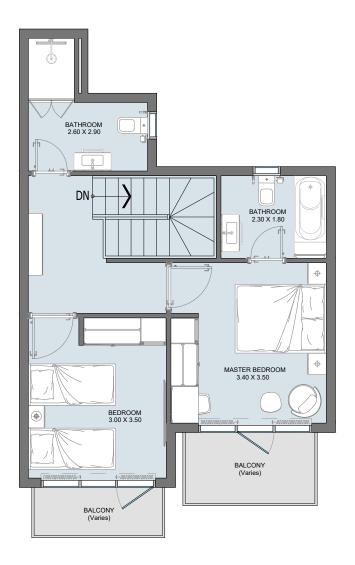


### 2B Duplex | Type A

#### Ground Floor Plan

	Internal Area	110.74 sq.m
	Outdoor Area	47.19 sq.m
	Total Area	157.94 sq.m



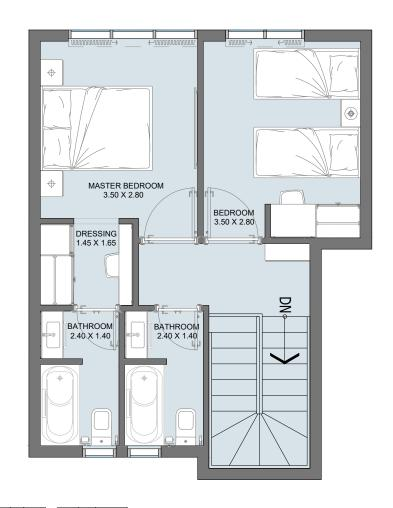


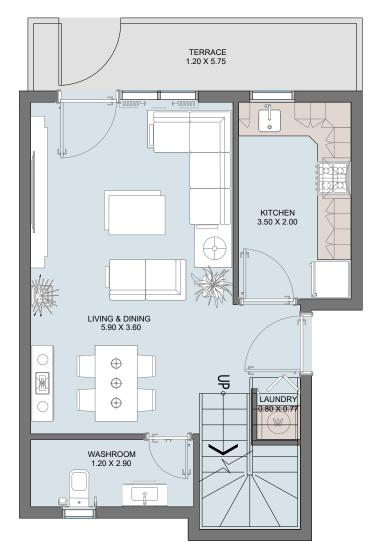


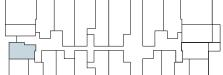
### 2B Duplex | Type B

Ground & 5<sup>th</sup> Floor Plans

Internal Area	112.32 sq.m
Outdoor Area	19.97 to 70.14 sq.m
Total Area	132.29 to 182.46 sq.m



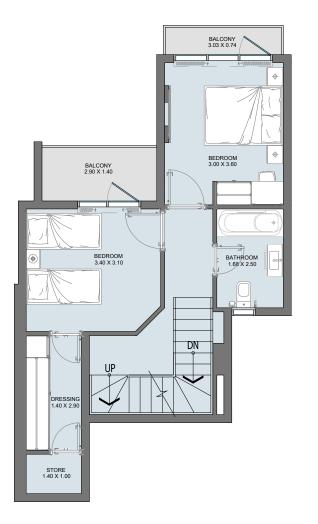


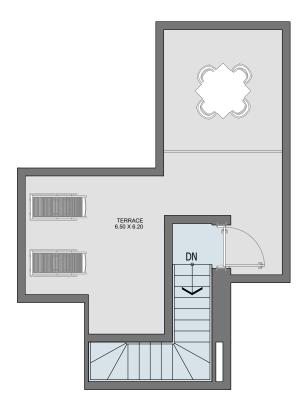


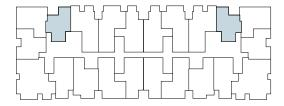
### 2B Duplex | Type C

Internal Area	97.08 sq.m
Outdoor Area	9.75 sq.m
Total Area	106.84 sq.m





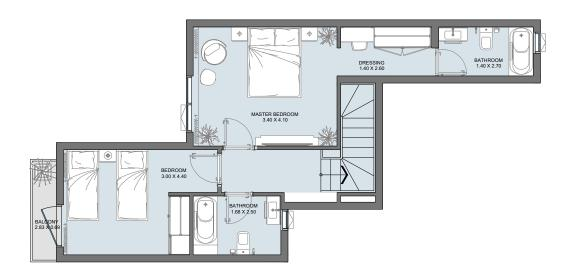


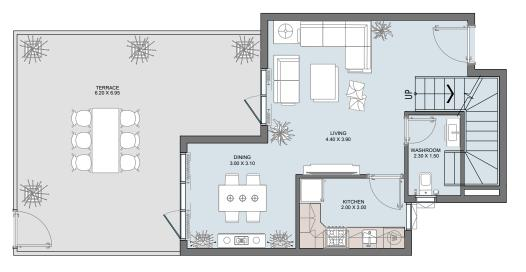


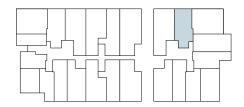
### 2B Duplex | Type D

5<sup>th</sup> & 6<sup>th</sup> Floors

Inter	nal Area	117.06 sq.m
Outo	loor Area	49.89 sq.m
Tota	l Area	166.95 sq.m



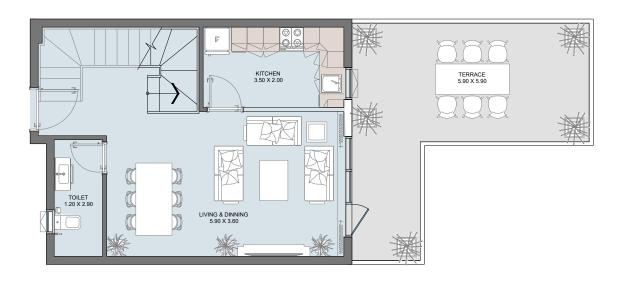


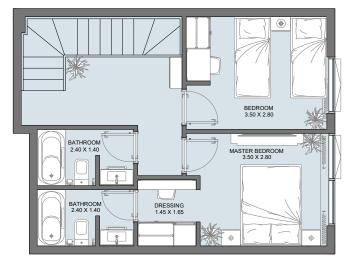


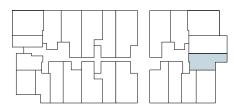
### 2B Duplex | Type E

#### Ground Floor Plan

Internal Area	115.48 sq.m
Outdoor Area	47.19 sq.m
Total Area	162.67 sq.m



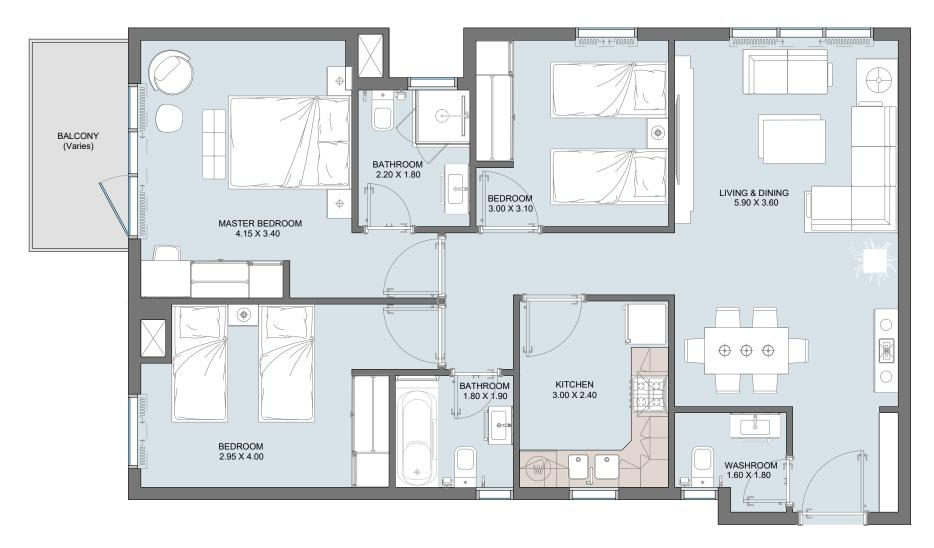


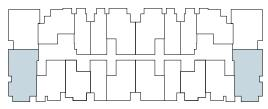


### 2B Duplex | Type F

#### Ground Floor Plan

Internal Area	105.82 sq.m
Outdoor Area	29.17 sq.m
Total Area	134.99 sq.m

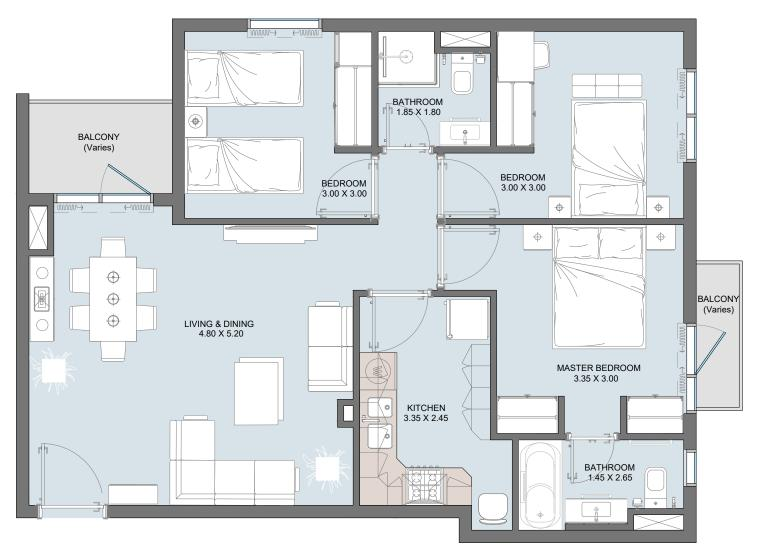


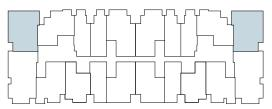


### 3B | Type A

Typical Floor Plan from 2<sup>nd</sup> to 4<sup>th</sup> Floors

Internal Area	107.30 sq.m
Outdoor Area	6.87 to 10.31 sq.m
Total Area	114.18 to 117.62 sq.m

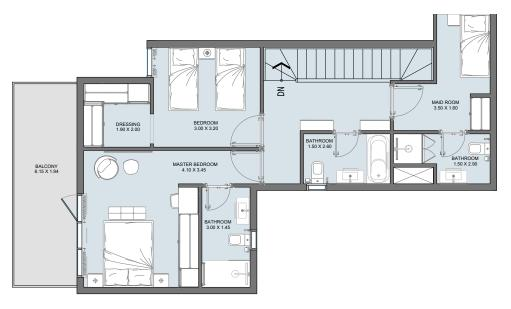


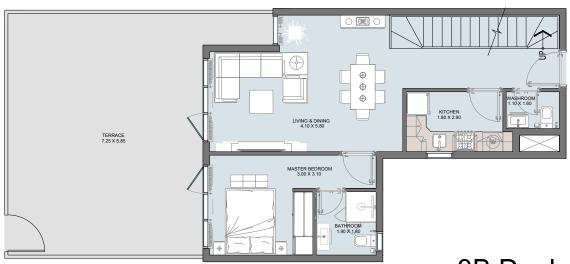


### 3B | Type B

Typical Floor Plan from 2<sup>nd</sup> to 4<sup>th</sup> Floors

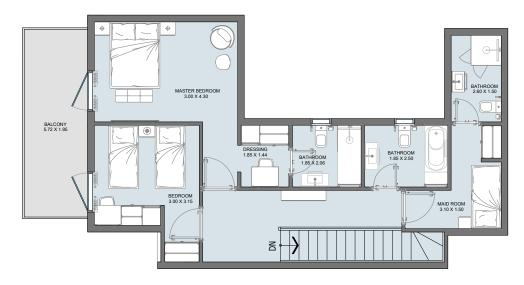
Internal Area	90.67 sq.m
Outdoor Area	7.06 to 9.48 sq.m
Total Area	97.73 to 100.15 sq.m

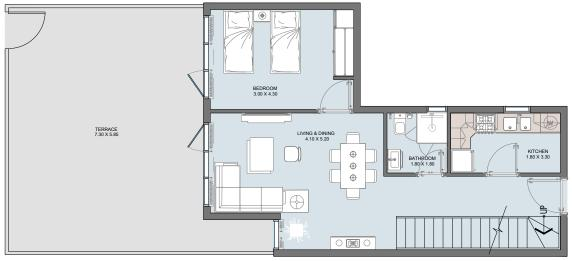


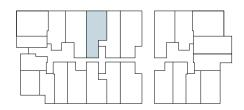


## 3B Duplex | Type A

Internal Area	149.67 sq.m
Outdoor Area	70.33 sq.m
Total Area	219.99 sq.m



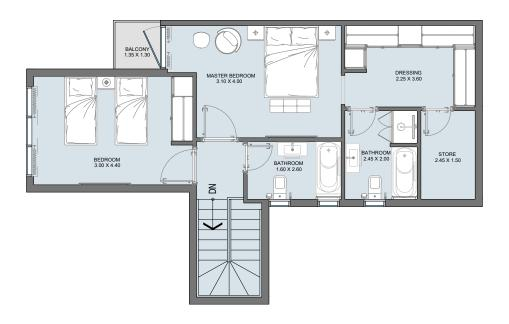


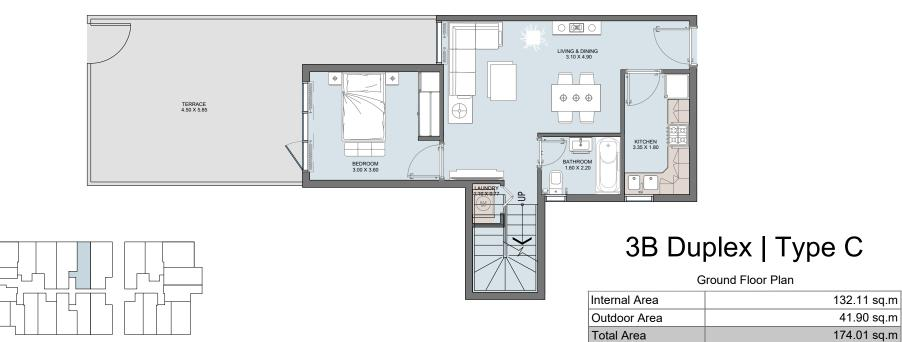


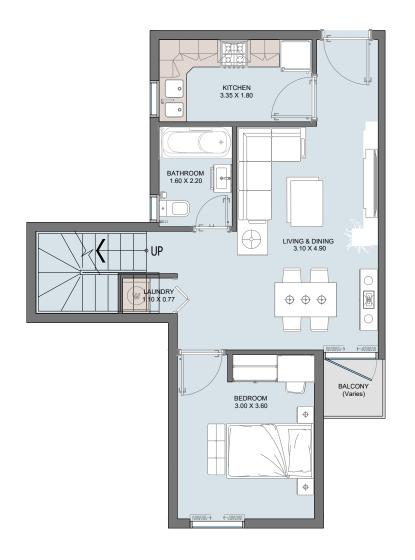
### 3B Duplex | Type B

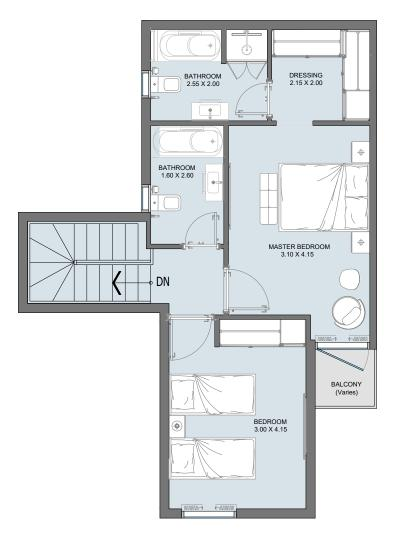
#### Ground Floor Plan

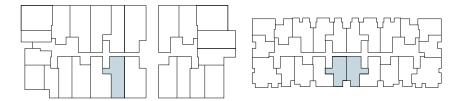
Internal Area	147.99 sq.m
Outdoor Area	68.75 sq.m
Total Area	216.74 sq.m







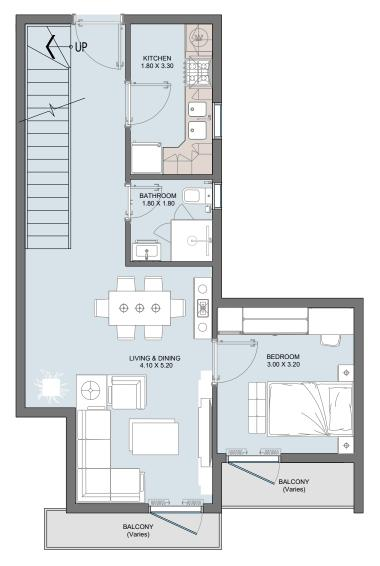


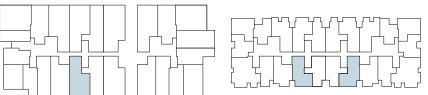


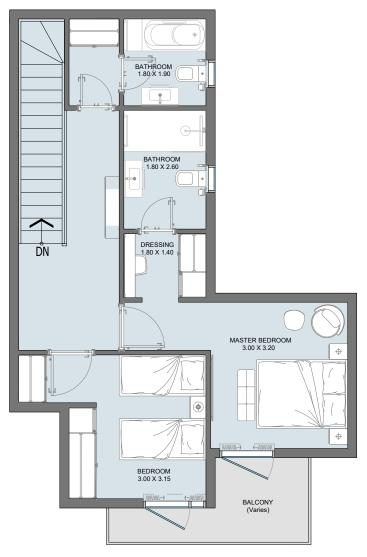
#### 3B Duplex | Type D

#### Ground & 5<sup>th</sup> Floors

Internal Area	122.17 sq.m
Outdoor Area	4.74 to 34.56 sq.m
Total Area	126.91 to 156.63 sq.m



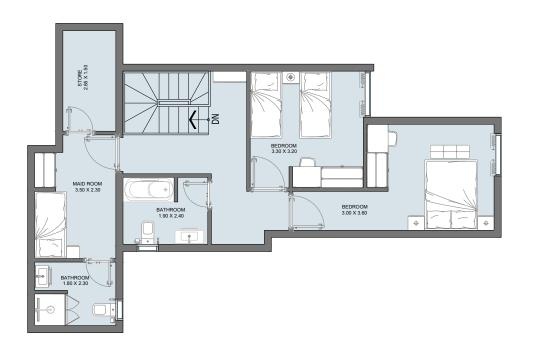


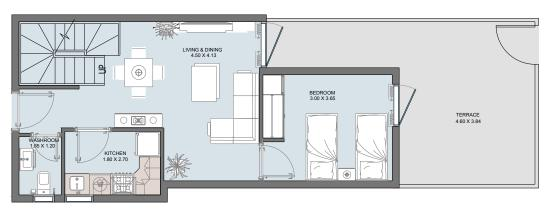


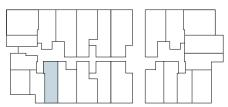
### 3B Duplex | Type E

Ground & 5<sup>th</sup> Floors

Internal Area	128.02 sq.m
Outdoor Area	15.70 to 44.59 sq.m
Total Area	143.72 to 172.61 sq.m





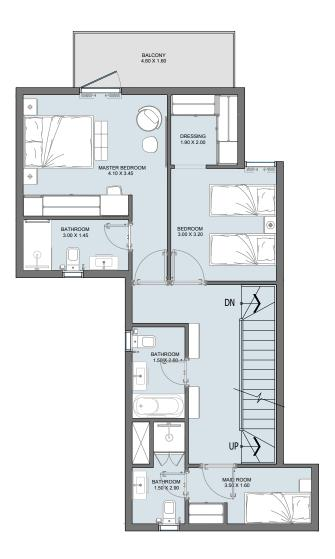


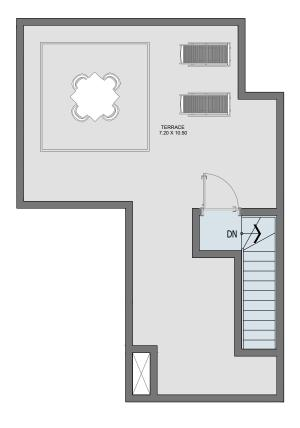
### 3B Duplex | Type F

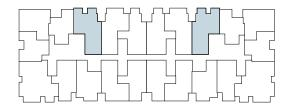
#### Ground Floor Plan

Internal Area	131.74 sq.m
Outdoor Area	28.99 sq.m
Total Area	160.72 sq.m





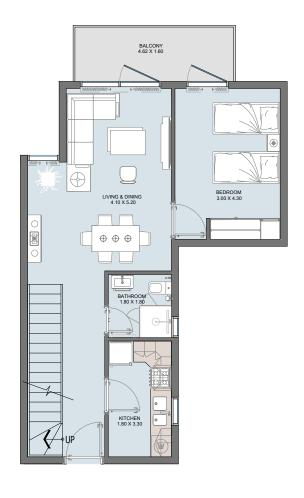


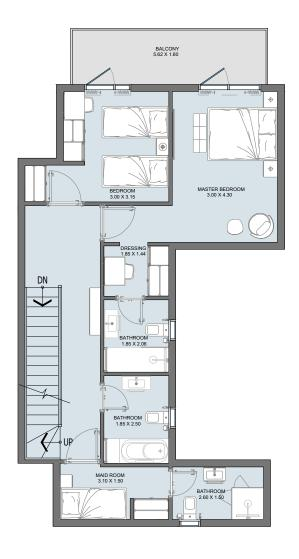


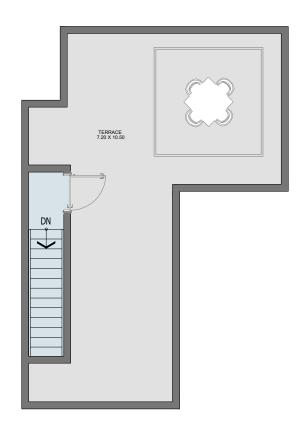
### 3B Duplex | Type G

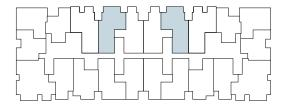
5<sup>th</sup> & 6<sup>th</sup> Floors

Internal Area	157.10 sq.m
Outdoor Area	81.66 sq.m
Total Area	238.76 sq.m





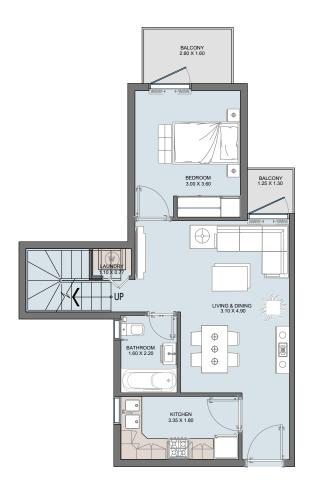


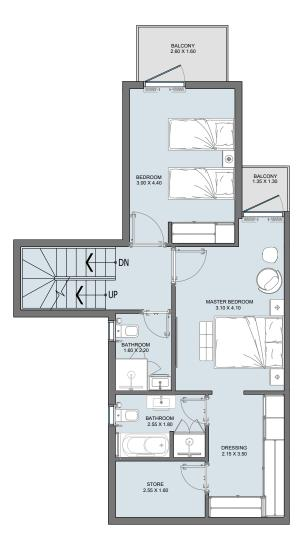


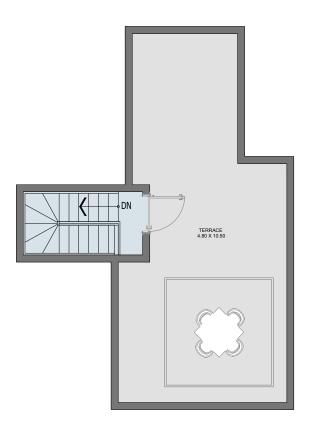
### 3B Duplex | Type H

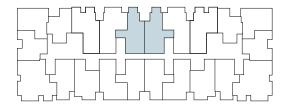
5<sup>th</sup> & 6<sup>th</sup> Floors

Internal Area	155.71 sq.m
Outdoor Area	81.94 sq.m
Total Area	237.65 sq.m





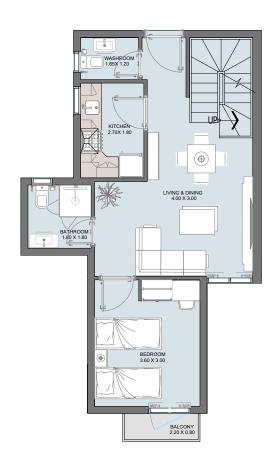


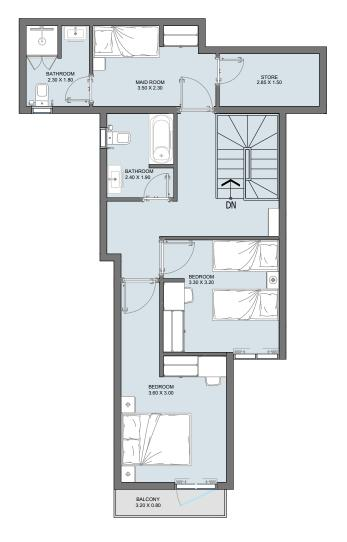


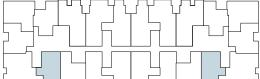
### 3B Duplex | Type I

5<sup>th</sup> & 6<sup>th</sup> Floors

Internal Area	141.40 sq.m
Outdoor Area	78.32 sq.m
•	
Total Aroa	219.72 sq.m
TOtal Alea	213.72 3q.111
	Internal Area Outdoor Area Total Area



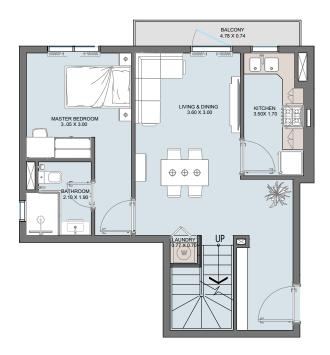


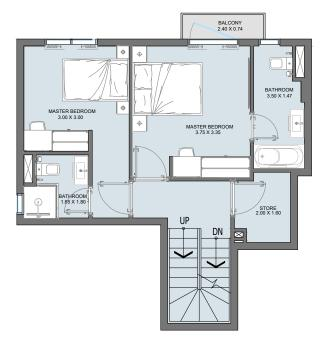


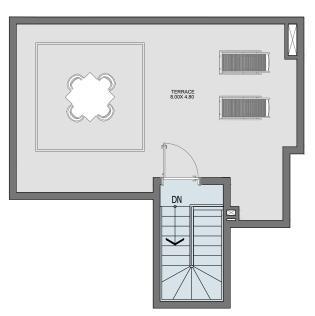
### 3B Duplex | Type J

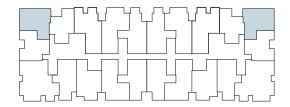
5<sup>th</sup> & 6<sup>th</sup> Floors

Internal Area	136.01 sq.m
Outdoor Area	5.67 sq.m
Total Area	141.68 sq.m





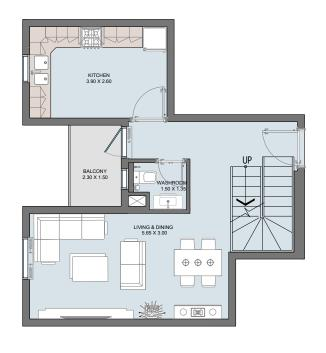


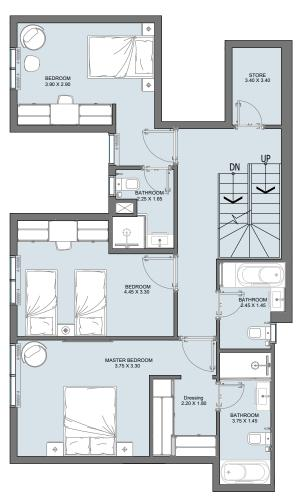


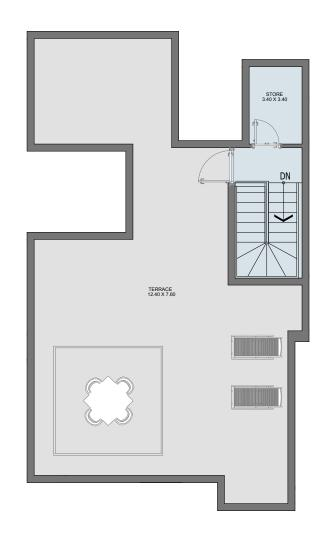
### 3B Duplex | Type K

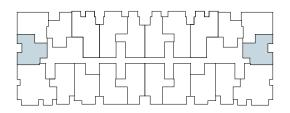
5<sup>th</sup> & 6<sup>th</sup> Floors

Internal Area	126.35 sq.m
Outdoor Area	56.67 sq.m
Total Area	183.02 sq.m





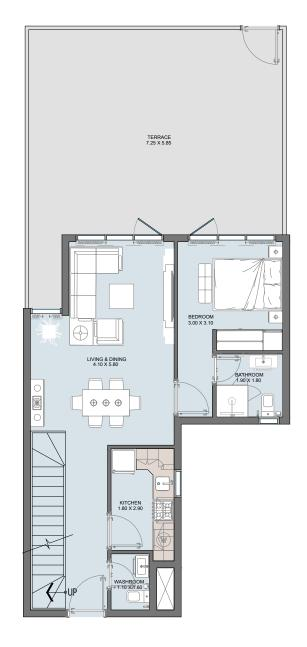


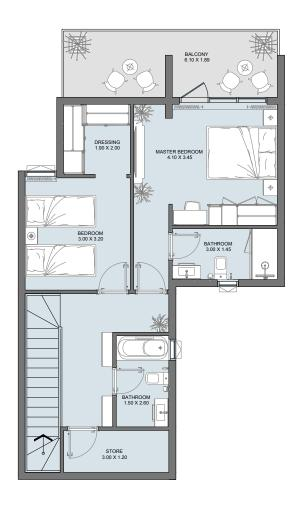


### 3B Duplex | Type L

5<sup>th</sup> & 6<sup>th</sup> Floors

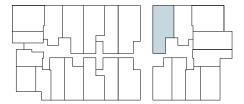
Internal Area	164.72 sq.m
Outdoor Area	91.42 sq.m
Total Area	256.13 sq.m

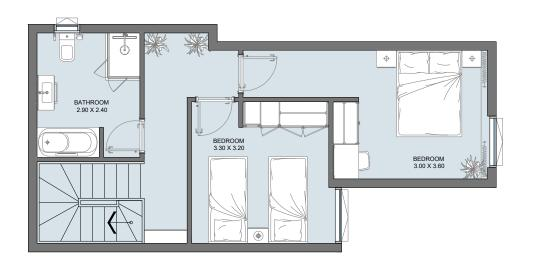


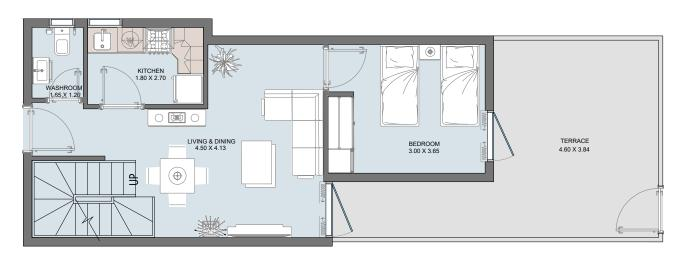


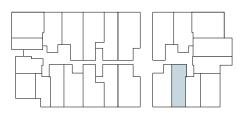
### 3B Duplex | Type M

Internal Area	140.00 sq.m
Outdoor Area	71.26 sq.m
Total Area	211.26 sq.m



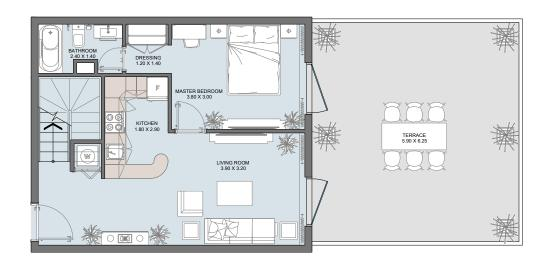


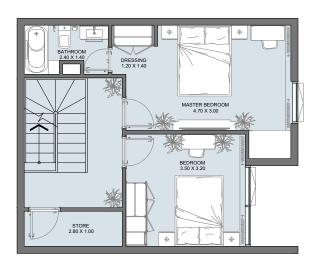


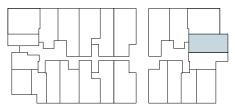


### 3B Duplex | Type N

Internal Area	109.81 sq.m
Outdoor Area	28.80 sq.m
Total Area	138.61 sq.m

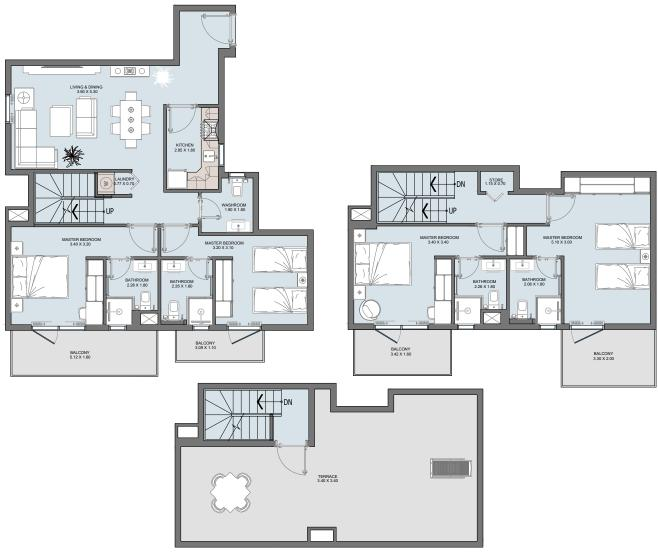






### 3B Duplex | Type O

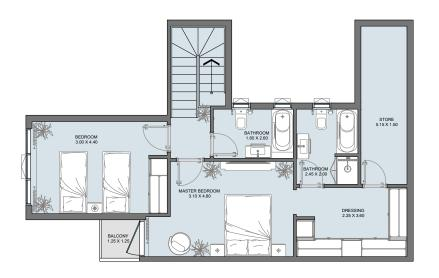
Internal Area	115.29 sq.m
Outdoor Area	46.08 sq.m
Total Area	161.37 sq.m

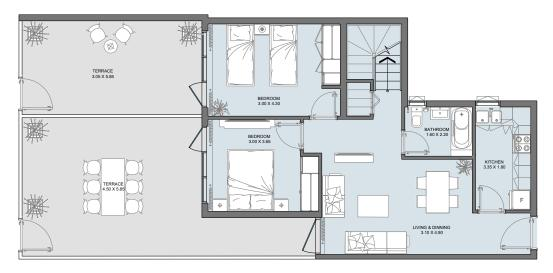


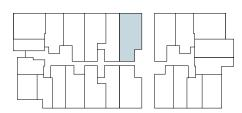
### 4B Duplex | Type A

5<sup>th</sup> & 6<sup>th</sup> Floors

Internal Area	169.83 sq.m
Outdoor Area	86.59 sq.m
Total Area	256.41 sq.m

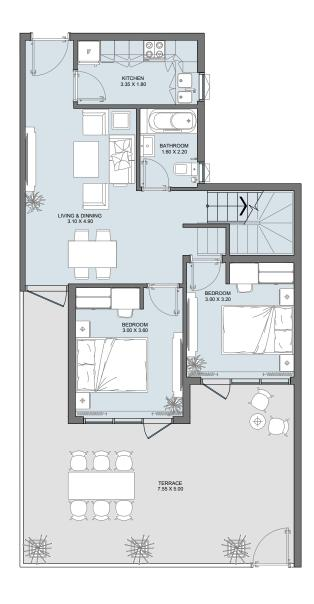


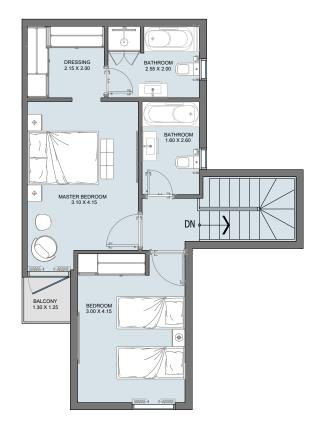


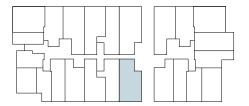


### 4B Duplex | Type B

Internal Area	153.75 sq.m
Outdoor Area	65.50 sq.m
Total Area	219.25 sq.m







### 4B Duplex | Type C

Internal Area	134.34 sq.m
Outdoor Area	54.44 sq.m
Total Area	188.78 sq.m