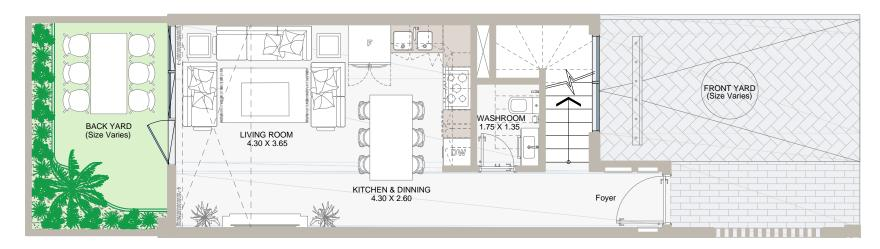


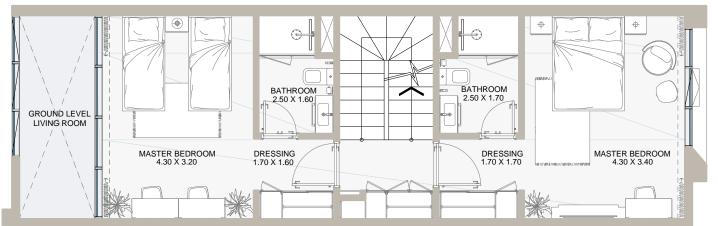




4B TOWNHOUSE-TYPE A

GROUND LEVEL



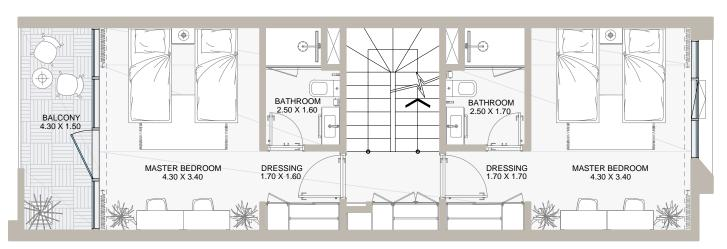


FIRST LEVEL

All drawings and dimensions are approximate. Drawings are not to scale and are subject to change without prior notice. Elevation features vary following the architectural design requirements. The developer reserves the right to make revisions. The units are measured at exact floors in the designed townhouses and columns may vary in size depending on the structural requirements. The furnishing and accessories shown are for representation only. The availability, length and width of the yard vary depending on the townhouse location and orientation within the master plan. There will be slight differences in the internal areas between the same unit types depending on the shaft sizes that go through the units.

Floor Plans

Internal Area	between 1,922 to 1,968 sq.ft
Outdoor Area	between 850 to 1,427 sq.ft
Total Area	between 2,772 to 3,394 sq.ft



TERRACE 4.30 X 2.60

MAID ROOM 2.60 X 2.45

SECOND LEVEL

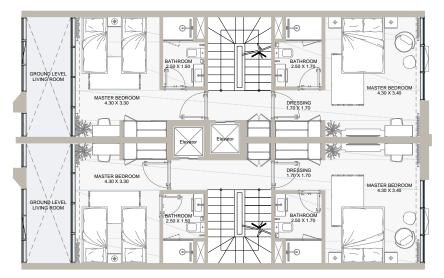
ROOF LEVEL

TOWNHOUSE-TYPE B (OPTION 1 WITH ELEVATOR)

GROUND LEVEL

BACK YARD (Size Varies)

BACK YARD (Size Varie

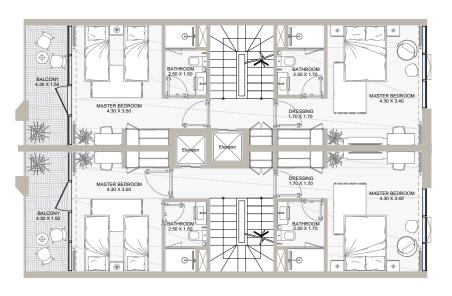


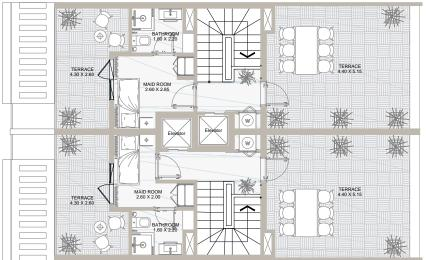
FIRST LEVEL

All drawings and dimensions are approximate. Drawings are not to scale and are subject to change without prior notice. Elevation features vary following the architectural design requirements. The developer reserves the right to make revisions. The units are measured at exact floors in the designed townhouses and columns may vary in size depending on the structural requirements. The furnishing and accessories shown are for representation only. The availability, length and width of the yard vary depending on the townhouse location and orientation within the master plan. There will be slight differences in the internal areas between the same unit types depending on the shaft sizes that go through the units.

Floor Plans

Internal Area	between 1,922 to 1,968 sq.ft
Outdoor Area	between 850 to 1,427 sq.ft
Total Area	between 2,772 to 3,394 sq.ft



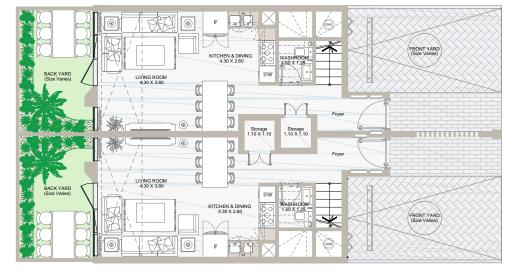


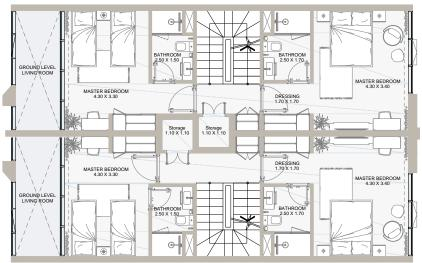
SECOND LEVEL

ROOF LEVEL

TOWNHOUSE-TYPE B (OPTION 2 WITH STORAGE)

GROUND LEVEL



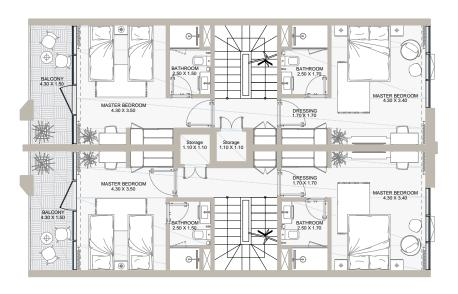


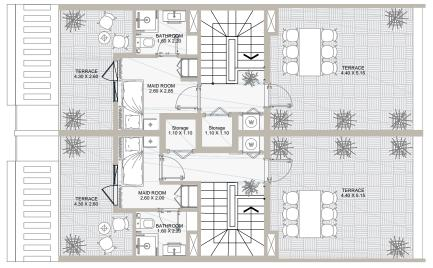
FIRST LEVEL

All drawings and dimensions are approximate. Drawings are not to scale and are subject to change without prior notice. Elevation features vary following the architectural design requirements. The developer reserves the right to make revisions. The units are measured at exact floors in the designed townhouses and columns may vary in size depending on the structural requirements. The furnishing and accessories shown are for representation only. The availability, length and width of the yard vary depending on the townhouse location and orientation within the master plan. There will be slight differences in the internal areas between the same unit types depending on the shaft sizes that go through the units.

Floor Plans

Internal Area	between 1,922 to 1,968 sq.ft
Outdoor Area	between 850 to 1,427 sq.ft
Total Area	between 2,772 to 3,394 sq.ft





SECOND LEVEL

ROOF LEVEL





ريبورتاج العقارية Reportage. **Properties**

Abu Dhabi | Head Office

Tamouh Tower 28th Floor: Al Reem Island

P.O. Box: 111949

United Arab Emirates Phone: +971 2 204 3300

Dubai Office

Oberoi Centre 3rd Floor, Business Bay

P.O. Box: 27446

United Arab Emirates Phone: +971 4 240 5556

Egypt Office

The WaterWay Mohammed Naguib B1-Office BF06 New Cairo Phone: +20 2 253 90478

For more information, visit reportageuae.com or call 800 77 55 2 | +971 50 244 1078







Legal Disclaimer:

The information contained in this brochure is confidential and is for the exclusive use of the recipient. This brochure may not be reproduced, distributed, delivered, or furnished to any person without the prior written approval of Reportage Properties. No representation or warranty (expressed or implied) is made or can be given with respect to the accuracy or completeness of the information herein, or that any future offer of units brochure are indicative only and may change at any time up to the final as built' status in accordance with final designs of the project and regulatory approvals and planning permissions.

